

Features

- UL recognition, file #E230084
- Glass passivated chip junction
- Thin single in-line package
- High surge current capability
- Solder dip 275 °C max. 7 s, per JESD 22-B106

Typical Applications

General purpose use in AC/DC bridge full wave rectification for switching power supply, home appliances, office equipment, industrial automation applications.

Mechanical Data

• Package: 4KBJ

Molding compound meets UL 94 V-0 flammability rating, RoHS-compliant

• **Terminals**: Tin plated leads, solderable per J-STD-002 and JESD22-B102

• Polarity: As marked on body

■Maximum Ratings (Ta=25°C Unless otherwise specified)

PARAMETER	SYMBOL	UNIT	KBJ10005A	KBJ1001A	KBJ1002A	KBJ1004A	KBJ1006A	KBJ1008A	KBJ1010A	
Device marking code			KBJ10005A	KBJ1001A	KBJ1002A	KBJ1004A	KBJ1006A	KBJ1008A	KBJ1010A	
Maximum Repetitive Peak Reverse Voltage	VRRM	V	50	100	200	400	600	800	1000	
Maximum RMS Voltage	VRMS	V	35	70	140	280	420	560	700	
Maximum DC blocking Voltage	VDC	V	50	100	200	400	600	800	1000	
Average Rectified Output Current With heatsink T _C =110°C	IO	Α	10.0							
@60Hz sine wave, R-load Without heatsink Ta =25°C	.0		3.6							
Forward Surge Current (Non-repetitive) @60Hz Half-sine wave,1 cycle, Tj=25°C		А	220							
Forward Surge Current (Non-repetitive) @1ms, square wave, 1 cycle, Tj=25°C	IFSM		440							
Current squared time @1ms≤t≤8.3ms Tj=25°C,rating of per diode	l²t	A ² S	201							
Storage temperature	T _{stg}	°C	-55 ~ +1 50							
Junction temperature	Tj	°C	-55 ~ +150							
Dielectric strength @ Terminals to case, AC 1 minute Vdis KV		KV	2							
Mounting torque @Recommend torque: 5kg·cm	Tor	kg∙cm				8				

■Electrical Characteristics (Ta=25°C Unless otherwise specified)

Electrical Characteristics (1a-25 C Offices otherwise specified)											
PARAMETER	SYMBOL	UNIT	TEST CONDITIONS	KBJ10005A	KBJ1001A	KBJ1002A	KBJ1004A	KBJ1006A	KBJ1008A	KBJ1010A	
Maximum instantaneous forward voltage drop per diode	VF	V	IFM=5.0A	1.0							
Maximum DC reverse	current at rated DC blocking IR μ/		T _j =25℃	T _j =25°C 5							
voltage per diode			T _j =125°C	100							
Typical junction capacitance	e Cj	pF	Measured at 1MHz and Applied Reverse Voltage of 4.0 V.D.C	70							

■Thermal Characteristics (T_a=25°C Unless otherwise specified)

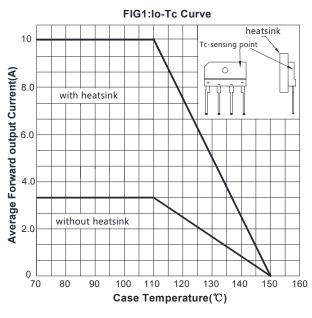
	PARAMETER		UNIT	KBJ10005A	KBJ1001A	KBJ1002A	KBJ1004A	KBJ1006A	KBJ1008A	KBJ1010A
Thermal	Between junction and ambient, Without heatsink	RθJ-A °C/W		20						
Resistance	Between junction and case, With heatsink	R ₀ J-C	C/VV				2			

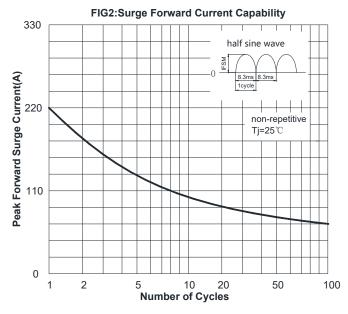
Note: Device mounted on 75mm x 45mm x 5.5mm Aluminum Plate Heatsink.

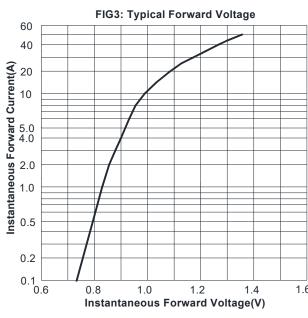
■Ordering Information (Example)

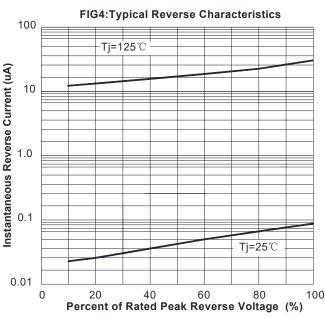
PREFERED P/N	PACKAGE CODE	UNIT WEIGHT(g)	MINIIMUM PACKAGE(pcs)	INNER BOX QUANTITY(pcs)	OUTER CARTON QUANTITY(pcs)	DELIVERY MODE
KBJ10005A ~ KBJ1010A	B1	Approximate 4.27	20	1000	2000	Tube

■ Characteristics(Typical)



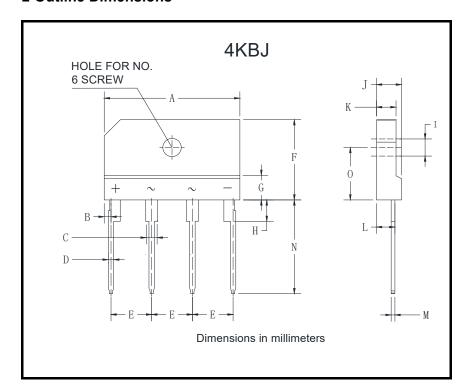








■ Outline Dimensions



4KBJ						
Dim	Min	Max				
Α	24.7	25.3				
В	1.05	1.45				
С	1.7	2.1				
D	0.9	1.1				
Е	7.3	7.7				
F	14.7	15.3				
G	3.8	4.2				
Н	3.3	3.7				
I	3.1	3.4				
J	4.4	4.8				
K	3.4	3.8				
L	3.2	3.4				
М	0.6	0.8				
N	17.0	18.0				
0	9.5	10.1				



Disclaimer

The information presented in this document is for reference only. Yangzhou Yangjie Electronic Technology Co., Ltd. reserves the right to make changes without notice for the specification of the products displayed herein to improve reliability, function or design or otherwise.

The product listed herein is designed to be used with ordinary electronic equipment or devices, and not designed to be used with equipment or devices which require high level of reliability and the malfunction of with would directly endanger human life (such as medical instruments, transportation equipment, aerospace machinery, nuclear-reactor controllers, fuel controllers and other safety devices), Yangjie or anyone on its behalf, assumes no responsibility or liability for any damages resulting from such improper use of sale.

This publication supersedes & replaces all information previously supplied. For additional information, please visit our website http://www.21yangjie.com, or consult your nearest Yangjie's sales office for further assistance.